& A on Plastic Sorting

How much should we be washing plastic if it isn't clean?

Rinse lightly or wipe down with an old cloth. Items that meet the following criteria can be disposed of as plastics: 1)No solids are left on the item 2) There are no sticky substances left on the item 3) There is no strong odor If the item does not fit the above criteria or the contents are difficult to remove, dispose of the item in burnables rather than plastics.



In Taito Ward, items made completely of plastic are disposed of as plastics. Items containing materials other than plastics should be disposed of as either burnables or non-burnables. Where the longest side of an item measures 30 cm or more, it should be disposed of as oversized garbage.

Should paper stickers and labels such as price-tags be removed?

Remove paper labels and stickers that can be removed easily. Labels and stickers that cannot be removed easily can be left on your plastic item.

Why are plastics sorted and collected as recyclables?

Recycling plastics helps reduce environmental load by cutting greenhouse gas emissions. To achieve a more environmentally-friendly society, we ask that people help out by separating plastics.

Flow of operations following plastics sorting/collection





Intermediate processing (hand sorting/compression/packaging/storage)





Collection and transport

Hand sorting in progress

Packaging and storage

Recycling process



Major recycled items









Recyclable plastics These can be re-used as recyclable plastic.

Pallets A platform on which cargo is loaded, enabling easier transfer.

A raw material used in steelmaking; removes iron

RPF (Refuse Paper & Plastic Fuel) a solid fuel A potential alternative to fossil fuels; a low-priced renewable energy



Any changes to content are noted in the local newsletter (Taito) at the time the changes are implemented, as well as on the Taito Ward Website, and more. We ask everyone to please work with us on recycling initiatives. Issued by/inquiries: Taito City Waste & Recycle Section 203-5246-1291



Taito Ward Website

Important notifications from Taito Ward Announcing launch of plastics sorting and collection

Plastics previously disposed of in an incinerator as burnables—and styrofoam food trays and cups previously collected as recyclables—are now collected as Plastics for recycling. Please note this update.



Collection location In front of building

(individual household garbage collection*) Same location as burnable garbage /non-burnable garbage

Day of week of disposal Day of week for recycling

(until 8 am on specified day)

Do not dispose of garage at recycling location

Collection to be launched in some locations as of October 2024.

Plastic collection will be launched for Taito Ward starting October 2024. See the following for a list, of areas and collection days. Collection slated for launch in part of Taito Ward (October 2024) MON Asakusa3~7

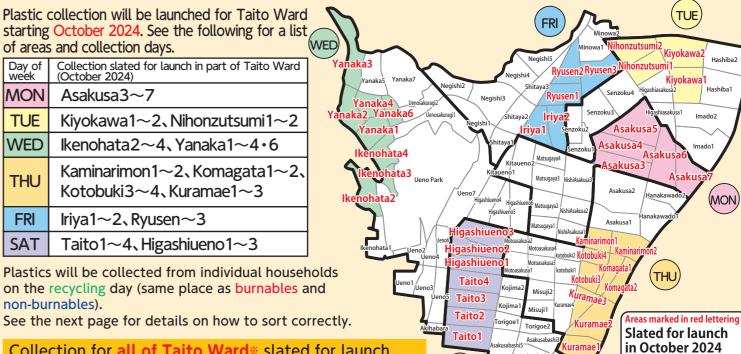
Kiyokawa1~2、Nihonzutsumi1~2 WED lkenohata2~4、Yanaka1~4.6 Kaminarimon1~2、Komagata1~2、 Kotobuki3~4、Kuramae1~3

Iriya1~2、Ryusen~3 Taito1~4、Higashiueno1~3

Plastics will be collected from individual households on the recycling day (same place as burnables and non-burnables).

Collection for all of Taito Ward* slated for launch starting April 2025.

*Information is continuously updated on the Taito Ward Website.



(SAT

Other areas

Launch slated for April 2025

How to Dispose of Plastics

Collection location…In front of building (individual household garbage collection) *Same location as burnables and non-burnables.

If you live in a housing complex, follow the rules determined by the building's management company or management association.

How to dispose •••Place items in garbage bags or garbage containers of your items (polyethylene buckets or similar)

Place plastics in clear or semi-clear bags, inside a garbage container with a lid. There is no specific type of bag that you need to use.

You are free to use bags that you have in your house.

Day of disposal ... Put garbage out on the day of week specified for recyclables collection (once weekly) by 8 am.

	District and number	Day of week of collection
Α	Akihabara	wed
	Asakusa 1 · 2	thu
	Asakusa 3~7	mon
	Asakusabashi 1 ~ 5	sat
Н	Hanakawado 1 · 2	thu
	Hashiba 1 · 2	tue
	Higashiasakusa 1 · 2	tue
	Higashiueno 1 ∼ 3	sat
	Higashiueno 4∼ 6	wed
T	Ikenohata 1 ∼ 4	wed
	Imado 1 · 2	tue
	Iriya 1 · 2	fri
K	Kaminarimon 1 · 2	thu

	District and number	Day of week of collection
K	Kitaueno 1 · 2	mon
	Kiyokawa 1 · 2	tue
	Kojima 1 · 2	sat
	Komagata 1 · 2	thu
	Kotobuki 1 ~ 4	thu
	Kuramae 1 ~ 4	thu
M	Matsugaya 1 ~ 4	mon
	Minowa 1 · 2	fri
	Misuji 1 · 2	thu
	Motoasakusa 1 ~ 4	thu
N	Negishi 1 ~ 5	fri
	Nihonzutsumi 1 · 2	tue
	Nishiasakusa 1 ∼ 3	mon

Do not double bags.

Doubled bags can impede the sorting process as well as appropriate recycling.

	District and number	Day of week of collection		
R	Ryusen 1 ~ 3	fri		
S	Senzoku 1 ∼ 4	tue		
	Shitaya 1 ∼ 3	fri		
Т	Taito 1 ∼ 4	sat		
	Torigoe 1 · 2	sat		
U	Ueno Park	wed		
	Ueno 1~ 7	wed		
	Uenosakuragi 1 · 2	wed		
Υ	Yanagibashi 1 · 2	sat		
	Yanaka 1∼ 7	wed		

*Collection will be launched for all of Taito Ward starting April 2025.

Sorting plastic

Some examples of plastics
















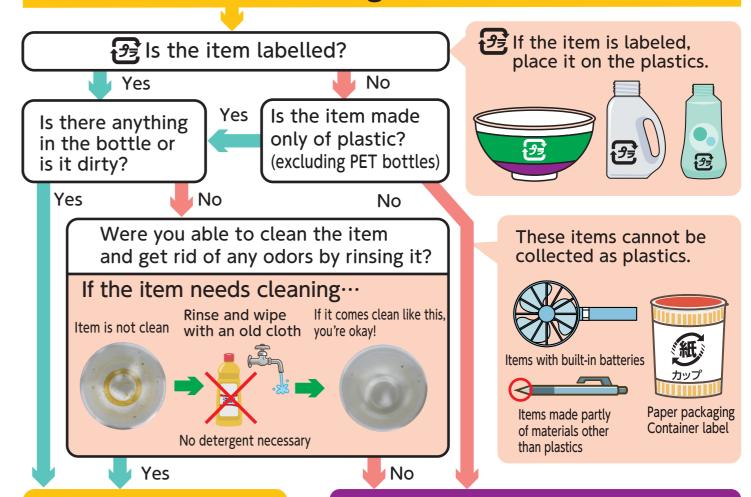






Key Points for Sorting Plastics

Sorting launch



Plastics

Materials other than plastics

Items that cannot be recycled as plastics (example)





